

#### **FACTS ABOUT**

## Jackson Market Link Pro® Suite





# Growth and protection within your portfolio

JACKSON MARKET LINK PRO® SUITE PROVIDES OPPORTUNITIES TO GROW YOUR RETIREMENT ASSETS AND HAVE A LEVEL OF PROTECTION DURING MARKET DOWNTURNS

### What is Jackson Market Link Pro Suite?



#### **GROWTH**

Jackson Market Link Pro Suite allows you to link your investment performance and growth potential to one or more available indexes.





#### **PROTECTION**

Markets can be unpredictable; Jackson Market Link Pro Suite was designed with your protection in mind.





#### And FLEXIBILITY—all in one product

When planning for retirement, you may have a specific vision in mind. What if your views change? As an investor, you need a flexible strategy that allows your choices to evolve along with your needs.



Jackson Market Link Pro Suite is composed of registered index-linked annuities (RILAs).

A RILA is a long-term, tax-deferred vehicle designed for retirement. It is subject to investment risk, the value will fluctuate, and loss of principal is possible. A RILA, which is an insurance contract, allows you to choose how you want to prioritize growth opportunities while managing the amount of loss you may assume. Earnings are taxable as ordinary income when distributed. Individuals may be subject to a 10% additional tax for withdrawals before age 59½ unless an exception to the tax is met.







## Growth

### Staying invested can make a big difference

Markets can be volatile with many inflection points for gains—and losses. To help grow and protect your retirement assets, it's important to be ready for both scenarios.



What were the average returns from 2013 to 2022?

**S&P 500 RETURN WAS** 

12.6%
ON AVERAGE

**60/40 PORTFOLIO WAS** 

8.1%

**ON AVERAGE** 

**TYPICAL INVESTOR WAS** 

6%

**ON AVERAGE** 

Source: Morningstar Direct 01/01/2013—12/31/2022. Average asset allocation investor return is based on an analysis from Morningstar. A 60/40 portfolio is a balanced portfolio with 60% invested in S&P 500 Index and 40% invested in high-quality U.S. fixed income, represented by the Bloomberg U.S. Aggregate Index. The portfolio is rebalanced annually. Morningstar, "Mind the Gap 2023," page 1, July 31, 2023. Returns are annualized and represent the 10-year period ending December 31, 2022.

Source: J.P. Morgan Asset Management, "Guide to the Markets," page 4, December 31, 2023.
Returns are cumulative and based on S&P 500 Index price movement only, and do not include the reinvestment of dividends. Data as of December 31, 2023.

Past performance is not indicative of future returns. Indexes are unmanaged and cannot be invested into directly.

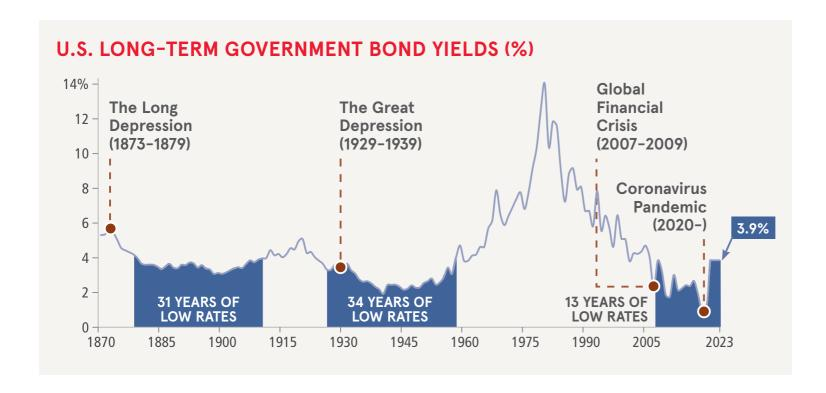






## Growth

When investing, there is often a trade-off between potential returns and the risk taken to reach them. Investors often add fixed income to their portfolios to reduce risk. Stay invested regardless of the current market by adding a measure of protection to your growth portfolio.



Sources: Federal Reserve, Robert Shiller, Refinitiv Datastream.

Data for 1871 to 1961 represents average monthly U.S. long-term government bond yields compiled by Robert Shiller. Data for 1962 to 2023 represents 10-year Treasury yields as of December 31 each year within the period. Data for 2023 is as of December 31.

Length of low-rate periods shown above is consecutive years with rates less than 4%.

Past performance is not indicative of future returns. Indexes are unmanaged and cannot be invested into directly.







## Growth

### What options can you choose to pursue growth?

## THERE ARE FIVE AVAILABLE INDEXES—YOU CAN CHOOSE ONE OR MORE INDEXES\* THAT ALIGN WITH YOUR INVESTMENT STRATEGY

There are no restrictions regarding which indexes can be selected.

DOMESTIC	S&P 500 Index	Composed of equity securities issued by large-cap U.S. companies.	The S&P 500 is a leading economic indicator of how well the U.S. economy is doing.
	Russell 2000 Index	Composed of 2,000 equity securities of small-cap U.S. companies.	The Russell 2000 is a major benchmark index for small-cap companies in the U.S. stock market. Investors can use it to balance their portfolios.
INTERNATIONAL	MSCI EAFE Index	Composed of equity securities of large- and mid-cap companies. It is designed to measure the equity market performance of developed markets, including countries in Europe, Australasia, and the Far East.	The MSCI EAFE Index shows exposure to developed markets throughout Europe, Australasia, and the Far East. Common throughout the investment universe. Generally has lower level of overall volatility relative to the emerging markets.
EMERGING MARKETS	MSCI Emerging Markets Index	Composed of equity securities of large- and mid-cap companies across 26 emerging market countries.	The MSCI Emerging Markets Index is a selection of stocks that is designed to track the financial performance of companies in economically underdeveloped nations.
ENVIRONMENTAL, SOCIAL, GOVERNANCE	MSCI KLD 400 Social Index	Composed of 400 equity securities issued by small-, mid-, and large-cap companies with outstanding Environmental, Social, and Governance (ESG) ratings and excludes companies whose products have negative social or environmental impacts.	The MSCI KLD 400 Social Index is designed to provide the investment experience of a domestic equity index while aligning exposure to companies with high ESG ratings. This process consists of including companies that may have positive social or environmental impacts and excluding those companies that do not.

<sup>\*</sup> Investors are not buying shares of any stock or index and cannot invest directly in an index. The payment of dividends is not reflected in the index return.

#### CHOOSE THE STRATEGY THAT ALIGNS WITH YOUR MARKET OUTLOOK



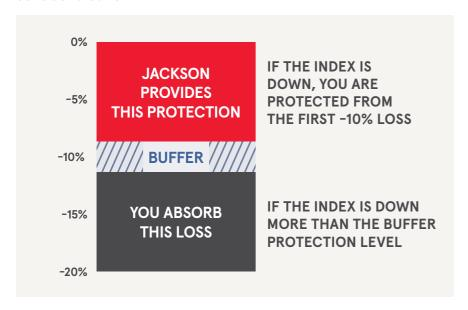




## **Protection**

### What protection option is available to you?

**BUFFER PROTECTION.** A buffer reduces how much your indexed account could go down by a set percentage, and Jackson protects against loss within the buffer. If you are comfortable with some cushion from market downturns and want greater upside potential, then you may want to consider a buffer.



This hypothetical example is for illustrative purposes only and is not representative of the past or future performance of any particular product. There may be different protection levels available.



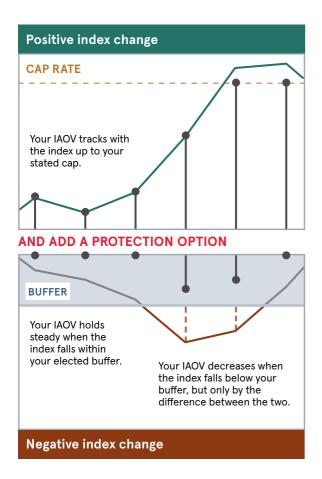




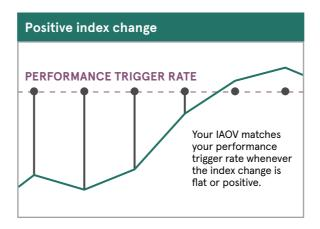
## Growth and protection

#### **CHOOSE FROM TWO CREDITING METHODS**

#### 1. CAP



#### 2. PERFORMANCE TRIGGER





\*Index account option value (IAOV) is the value of the portion of premium allocated to an index account option.

This hypothetical example is for illustrative purposes only and is not representative of the past or future performance of any particular product.

Caps/rates are set at the beginning of each term and are subject to change.

Not all crediting options and/or protection options are available with all index account option terms.







## Flexibility

### What flexibility do you have to invest on your terms?

#### **CHOOSE FROM THREE INDEX ACCOUNT OPTION TERMS\***

Index account option terms are the periods over which index gains or losses are measured. Any gains or losses in the tracked indexes are calculated at the end of the selected term and the contract value is adjusted accordingly. Jackson Market Link Pro Suite offers 1-, 3-, and 6-year terms.

- 1-YEAR: Gains or losses are applied at the end of the 1-year term and are determined by the percentage change in the index value from the start date to the end date as adjusted by the level of protection or the crediting method.
- 3-YEAR: Gains or losses are applied at the end of the 3-year term and are determined by the percentage change in the index value from the start date to the end date as adjusted by the level of protection or the crediting method.
- 6-YEAR: Gains or losses are applied at the end of the 6-year term and are determined by the percentage change in the index value from the start date to the end date as adjusted by the level of protection or the crediting method.







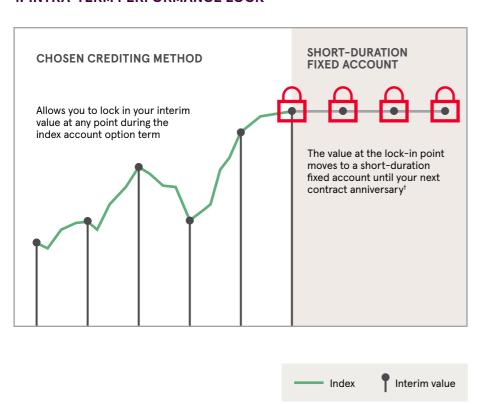
<sup>\*</sup> Not all crediting methods and/or protection options are available with all index account option terms. Caps/rates are set at the beginning of each term and are subject to change.

## Flexibility

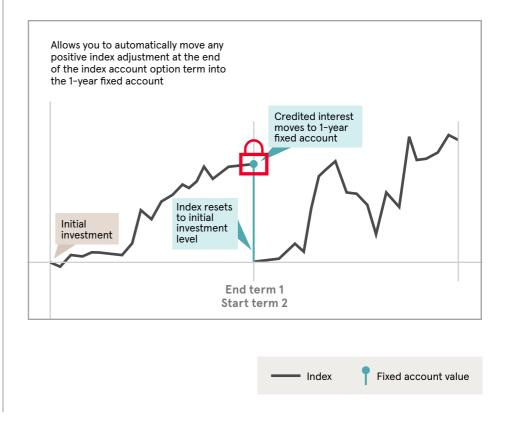
### Is there flexibility to lock in gains?

#### **CHOOSE FROM TWO PERFORMANCE LOCK OPTIONS**

#### 1. INTRA-TERM PERFORMANCE LOCK\*



#### 2. END-TERM PERFORMANCE LOCK



<sup>\*</sup> The intra-term performance lock is not currently available with the election of the performance trigger crediting method.







<sup>&</sup>lt;sup>†</sup> An intra-term performance lock ends the index account option term for the index account option out of which it is transferred, effectively terminating that index account option. Once an intra-term performance lock has been processed it is irrevocable.

## Flexibility

## • In there the f

## Is there the flexibility to reallocate to different options?

Upon the anniversary of the term you have selected, you are able to reallocate those dollars to another term, index or fixed account, protection option, and crediting method. This allows for complete flexibility and the opportunity to change allocations based on your needs. Electing a new term after the initial 6-year period does not extend the withdrawal charge schedule for Jackson Market Link Pro II. Jackson also offers a 30-day rate lock for incoming transfers. If a rate change occurs before transfer funds are received, and those funds are received within 30 days of the date you signed the application, you will receive the greater rate.



### What if I want to make a withdrawal?

You can make a withdrawal from the fixed account or your index account options at any time. Withdrawals taken from your index account option will be based on an interim value adjustment. The interim value allows Jackson to calculate and adjust the value in the index account option and provide the fair value of the allocation in the event of withdrawals, annuitization, and death benefit payments before the end of the term. The value can fluctuate depending on economic movements, with the possibility of gain or loss during the term. See the prospectus for details at <a href="mailto:jackson.com/ProspectusJMLP2NY">jackson Market Link Pro II or <a href="mailto:jackson.com/ProspectusJMLPA2NY">jackson Market Link Pro Advisory II.</a> Withdrawals made during the first six years of the contract may be subject to withdrawal charges for Jackson Market Link Pro II.








Looking for more information on how Jackson Market Link Pro Suite can provide you opportunities for growth, protection, and flexibility on your terms? Explore case studies, assessments, and tools.

VISIT JACKSON.COM/RILA











This material is authorized for use only when preceded or accompanied by the current contract prospectus. Before investing, investors should carefully consider the investment objectives and risks of the registered index-linked annuity. This and other important information are contained in the current contract prospectus at <a href="Jackson.com/ProspectusJMLP2NY">Jackson Market Link Pro II or <a href="Jackson.com/ProspectusJMLP2NY">Jackson Market Link Pro II or <a href="Jackson.com/ProspectusJMLPA2NY">Jackson Market Link Pro Advisory II. Please read the prospectus carefully before investing or sending money.</a>

Jackson, its distributors, and their respective representatives do not provide tax, accounting, or legal advice. Any tax statements contained herein were not intended or written to be used and cannot be used for the purpose of avoiding U.S. federal, state, or local tax penalties. Tax laws are complicated and subject to change. Tax results may depend on each taxpayer's individual set of facts and circumstances. You should rely on your own independent advisors as to any tax, accounting, or legal statements made herein.

**Impact of withdrawals:** Withdrawals before the end of a term are subject to an interim value adjustment. The interim value adjustment may have a positive or negative impact on the contract value at the end of the term which may be significant.

For Jackson Market Link Pro® II, withdrawal charges will apply to withdrawals during the first six years of the contract which will result in a reduced contract value. The withdrawal charge schedule is **8%**, **8%**, **7%**, **6%**, **5%**, **4%**, **0%**.

Owners could see a substantial loss during an index period if the index declines more than the level of downside protection. If an owner does see a substantial loss during an index period, the owner may not be able to participate fully in a subsequent market recovery due to the capped upside potential in subsequent index periods.

Guarantees are backed by the claims-paying ability of Jackson National Life Insurance Company of New York. They are not backed by the broker/dealer from which this annuity contract is purchased, by the insurance agency from which this annuity contract is purchased or any affiliates of those entities, and none makes any representations or guarantees regarding the claims-paying ability of Jackson National Life Insurance Company of New York.

All index adjustment factors are based on the product/contract options selected and are declared by Jackson at its discretion. Subsequent index adjustment factors may be greater or less than the initial factors and may differ from those used for new contract or for contracts issued at different times.

STANDARD & POOR'S®, S&P® and S&P 500® are registered trademarks of Standard & Poor's Financial Services LLC ("S&P") and Dow Jones® is a registered trademark of Dow Jones Trademark Holdings LLC ("Dow Jones") and have been licensed for use by S&P Dow Jones Indices LLC. The S&P 500 is a product of S&P Dow Jones Indices LLC and has been licensed for use by Jackson National Life Insurance Company of New York ("Jackson of New York"). Jackson Market Link Pro Suite is not sponsored, endorsed, sold or promoted by S&P Dow Jones Indices LLC, Dow Jones, S&P, or any of their respective affiliates (collectively, "S&P Dow Jones Indices"), and S&P Dow Jones Indices LLC does not make any representation or warranty, express or implied, to the owners of Jackson Market Link Pro Suite or any member of the public regarding the advisability of investing in securities generally or in Jackson Market Link Pro Suite particularly or the ability of the S&P 500 to track general market performance.

Jackson Market Link Pro Suite registered index-linked annuities have been developed by Jackson National Life Insurance Company of New York. These annuities are not in any way connected or sponsored, endorsed, sold or promoted by the London Stock Exchange Group plc and its group undertakings (collectively the "LSE Group"). FTSE Russell is the trading name of certain LSE Group Companies.

All rights in the Russell® 2000 (the "Index") vest in the relevant LSE Group company which owns the Index. Russell® is a trade mark of the relevant LSE Group company and is used by any other LSE Group company under license

The Index is calculated by or on behalf of FTSE International Limited or its affiliate, agent or partner. The LSE Group does not accept any liability whatsoever to any person arising out of (a) the use of, reliance on or any error in the Index or (b) investment in or operation of Jackson Market Link Pro Suite. The LSE Group makes no claim, prediction, warranty or representation either as to the results to be obtained from Jackson Market Link Pro Suite or the suitability of the Index for the purpose to which it is being put by Jackson National Life Insurance Company of New York.

The Product referred to herein is not sponsored, endorsed, or promoted by MSCI, and MSCI bears no liability with respect to any such Products or any index on which such Products are based. The Contract contains a more detailed description of the limited relationship MSCI has with Jackson National Life Insurance Company of New York and any related Products.

Jackson Market Link Pro® Suite of registered index-linked annuities (contract form numbers RILA290NY, RILA290NY-CB1, RILA292NY, RILA292NY-CB1, RILA295NY, RILA295NY, RILA295NY-FB1) is issued by Jackson National Life Insurance Company of New York (Home Office: Purchase, New York) and distributed by Jackson National Life Distributors LLC, member FINRA. This product has limitations and restrictions, including withdrawal charges and an interim value adjustment. Jackson issues other annuities with similar features, benefits, limitations, and charges. Discuss them with your financial professional or contact Jackson for more information.



